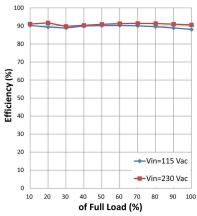
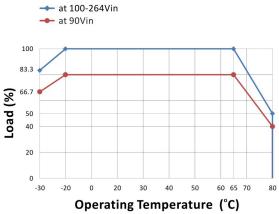
Characteristic Curves

TCI 240-112-J On demand 12 Vout model with U-Bracket

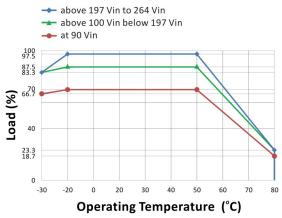
Efficiency versus Output Load



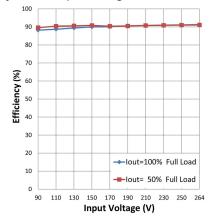
Derating Output Load versus Ambient Temperature Forced air cooling (8 CFM)



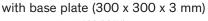
Derating Output Load versus Ambient Temperature Natural convection (20 LFM)

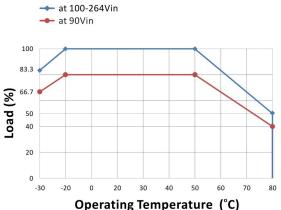


Efficiency versus Input Voltage

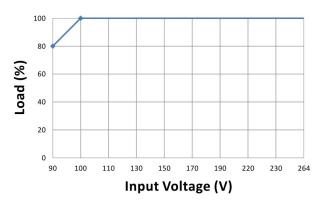


Derating Output Load versus Ambient Temperature Conduction cooling





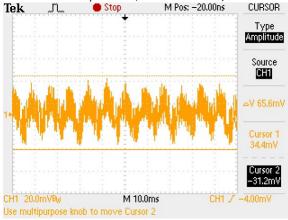
Derating Load versus Input Voltage



TCI 240 Series

TCI 240-112-J On demand 12 Vout model with U-Bracket

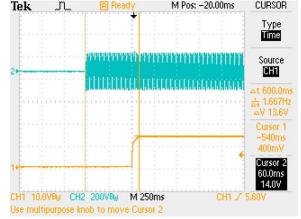
Typical Output Ripple and Noise at 115 Vin (with external capacitors; see datasheet)

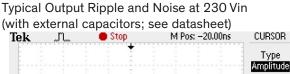


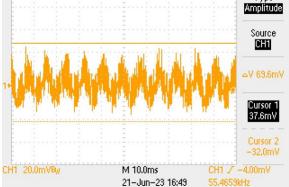
Transient Response (75% load step) at 115 Vin Tek "I" • Stop M Pos: -400.0.05 CURSOR

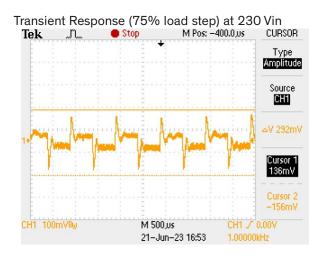


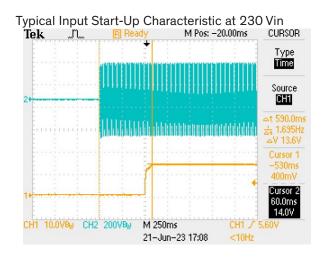






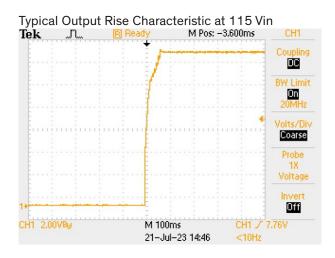




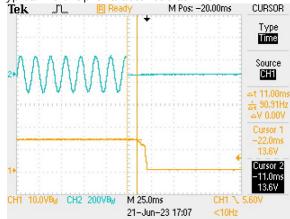


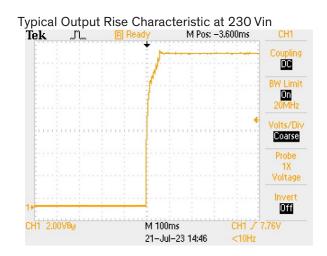
TCI 240 Series

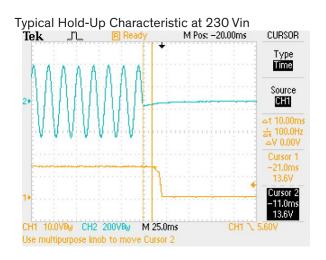
TCI 240-112-J On demand 12 Vout model with U-Bracket



Typical Hold-Up Characteristic at 115 Vin

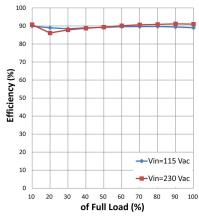




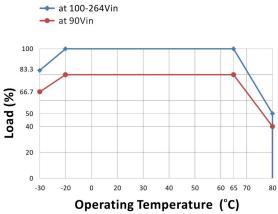


TCI 240-124-J On demand 24 Vout model with U-Bracket

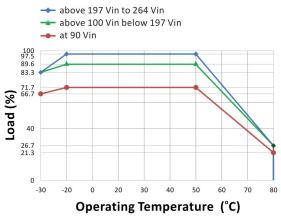
Efficiency versus Output Load



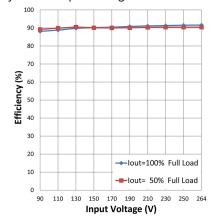
Derating Output Load versus Ambient Temperature Forced air cooling (8 CFM)



Derating Output Load versus Ambient Temperature Natural convection (20 LFM)

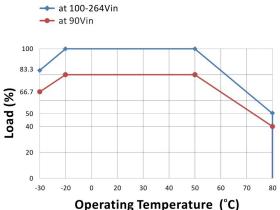


Efficiency versus Input Voltage

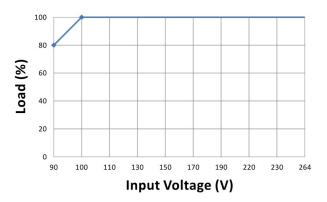


Derating Output Load versus Ambient Temperature Conduction cooling





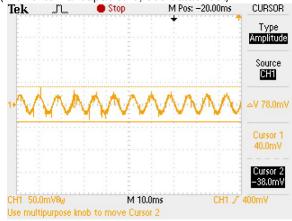
Derating Load versus Input Voltage



TCI 240 Series

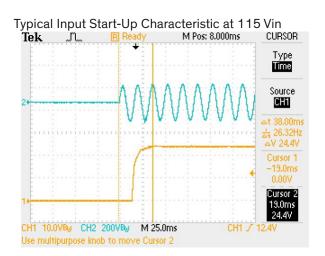
TCI 240-124-J On demand 24 Vout model with U-Bracket

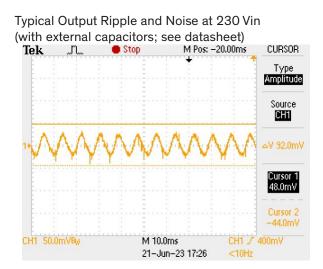
Typical Output Ripple and Noise at 115 Vin (with external capacitors; see datasheet)

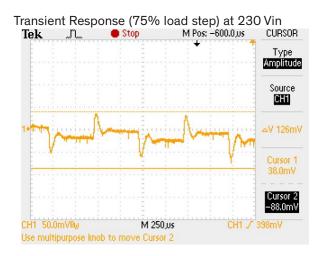


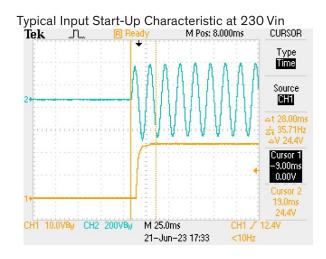
Transient Response (75% load step) at 115 Vin Tek "C. Stop M Pos: -600.0.05 CURSOR





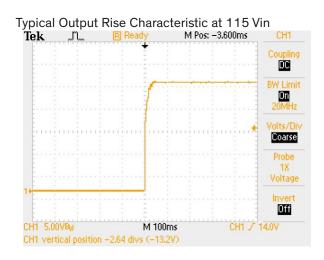




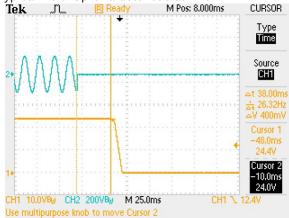


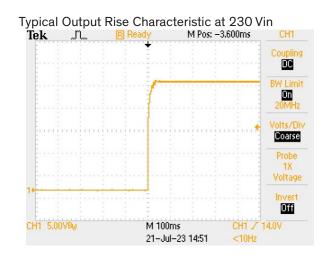
TCI 240 Series

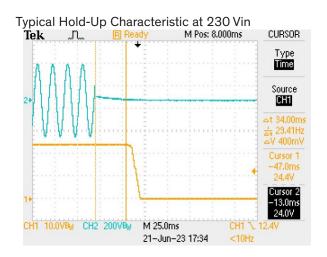
TCI 240-124-J On demand 24 Vout model with U-Bracket



Typical Hold-Up Characteristic at 115 Vin

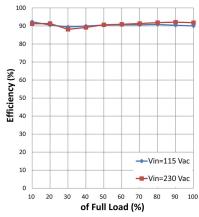




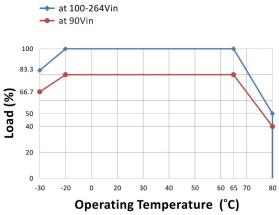


TCI 240-148-J On demand 48 Vout model with U-Bracket

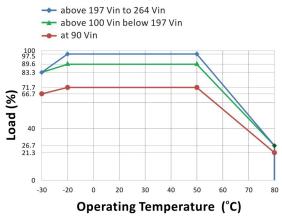
Efficiency versus Output Load



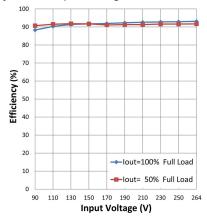
Derating Output Load versus Ambient Temperature Forced air cooling (8 CFM)



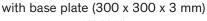
Derating Output Load versus Ambient Temperature Natural convection (20 LFM)




Efficiency versus Input Voltage

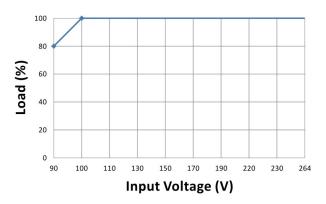


Derating Output Load versus Ambient Temperature Conduction cooling





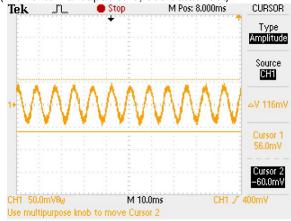
Derating Load versus Input Voltage



TCI 240 Series

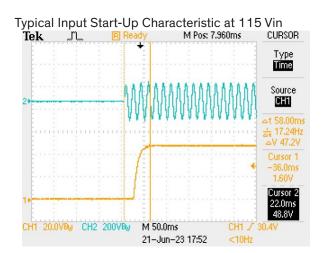
TCI 240-148-J On demand 48 Vout model with U-Bracket

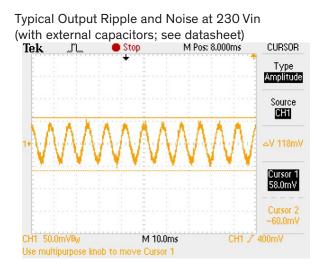
Typical Output Ripple and Noise at 115 Vin (with external capacitors; see datasheet)

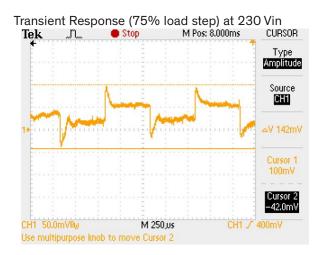


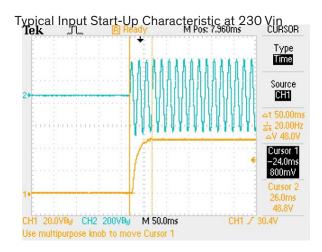
Transient Response (75% load step) at 115 Vin Tek ______ • Stop _____ M Pos: 7.360ms ______ CURSOR





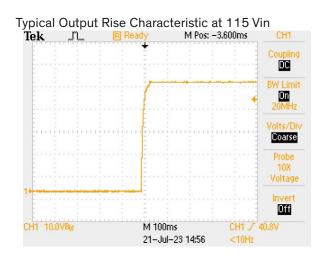




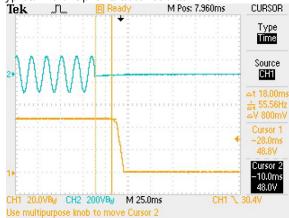


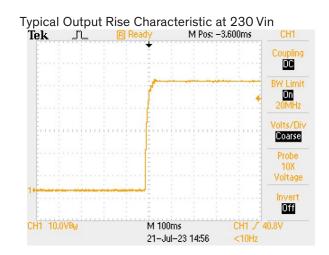
TCI 240 Series

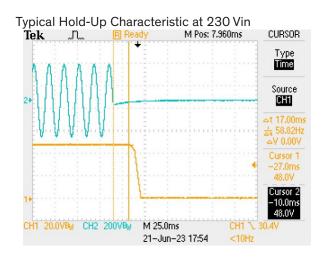
TCI 240-148-J On demand 48 Vout model with U-Bracket



Typical Hold-Up Characteristic at 115 Vin







All specifications valid at nominal voltage, resistive full load and +25°C after warm-up time, unless otherwise stated.

© Copyright 2023 Traco Electronic AG



Specifications can be changed without notice!

Rev. August 30, 2023 Page 9 of 9

www.tracopower.com